

CALETによる11GeV-4.8TeVの全電子スペクトル観測 All-Electron Energy Spectrum from 11GeV to 4.8TeV with CALET 早大理工総研¹, 早大先進理工², UMBC-NASA/GSFC³ 浅岡陽一1,鳥居祥二1,2,赤池陽水3,小澤俊介1, 笠原克昌¹, 片桐 靖博², 宮崎美有², 他CALETチーム



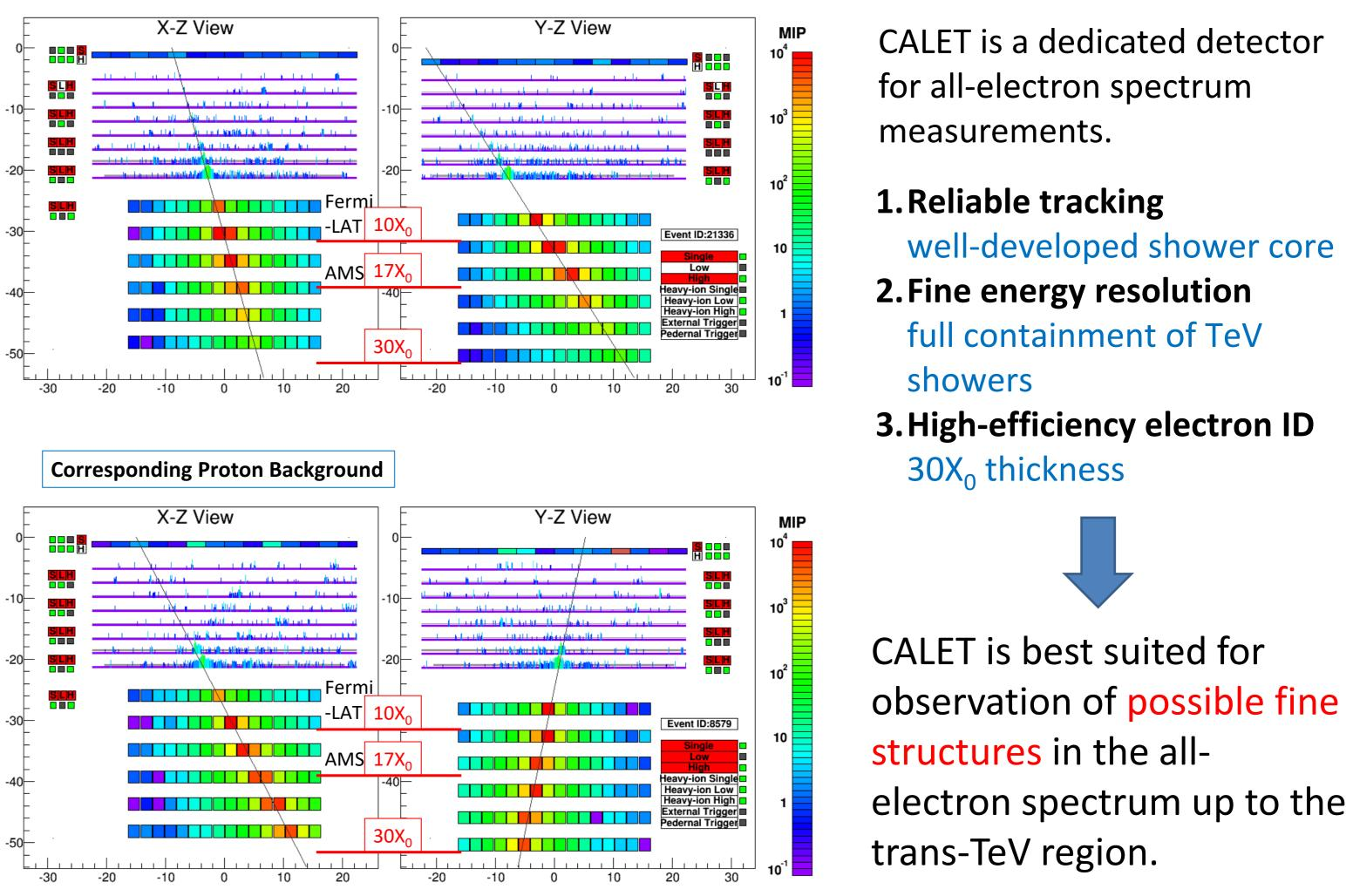
Abstract: Extended results on the cosmic-ray electron + positron spectrum from 11 GeV to 4.8 TeV are presented based on observations with the Calorimetric Electron Telescope (CALET) on the International Space Station utilizing the data up to November 2017. The analysis uses the full detector acceptance at high energies, approximately doubling the statistics compared to the previous result.

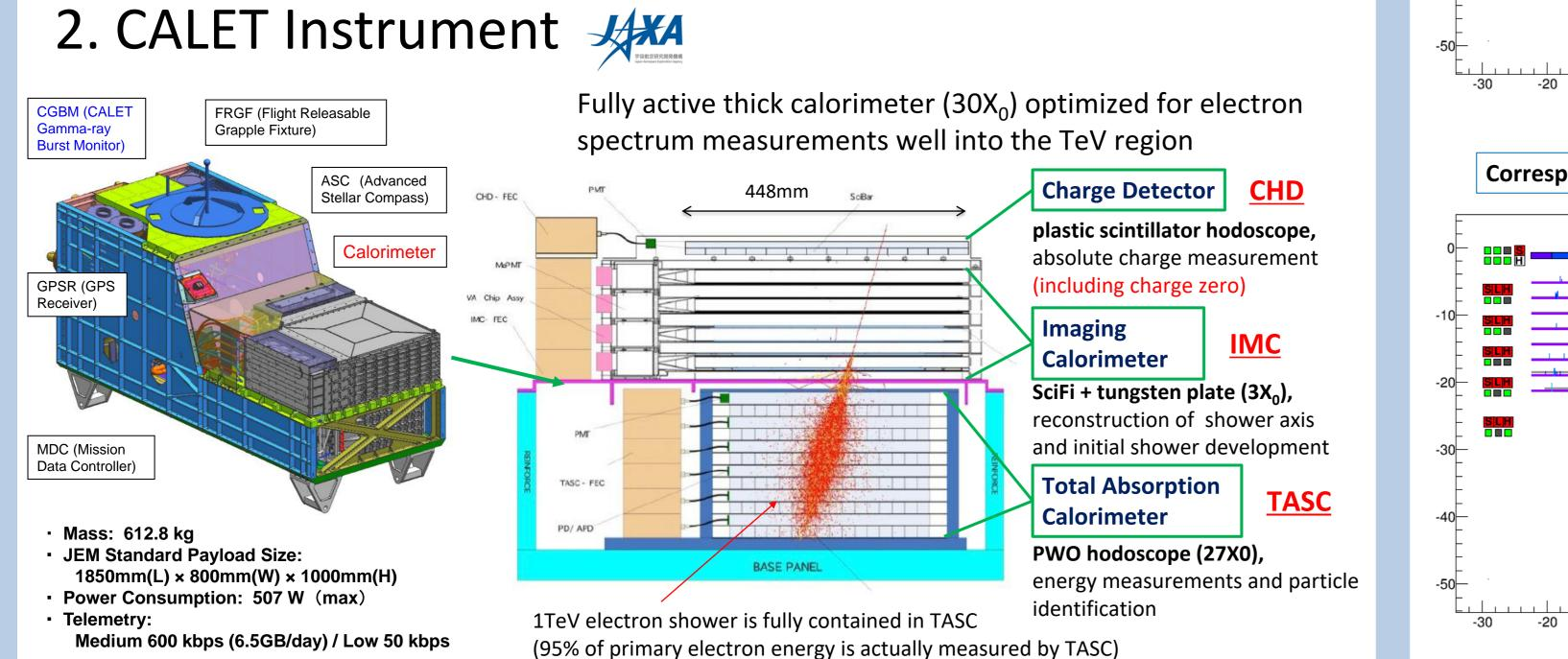
1. Introduction

The CALET Collaboration managing the CALorimetric Electron Telescope (CALET) a space-based instrument optimized for the measurement of the all-electron spectrum, published its first result in the energy range from 10 GeV to 3 TeV [PRL 119 (2017) 181101]. Subsequently, the DArk Matter Particle Explorer (DAMPE) collaboration published their all-electron spectrum in the energy range from 25 GeV to 4.6 TeV [Nature 552 (2017) 63]. The latter publication was followed by many papers speculating about the origin of a peak-like structure near 1.4 TeV in the DAMPE data. It is important for CALET to update our results to better compare with DAMPE's spectrum.

3. CALET Capability of All-Electron Measurements

3TeV Electron Candidate





4. Full-Acceptance Analysis

Analyzed Flight Data:

- 780 days (October 13, 2015 to November 30, 2017)
- Full CALET acceptance at the high energy region

5. Extended CALET All-Electron Spectrum and Comparison with Other Space/Ground Experiments

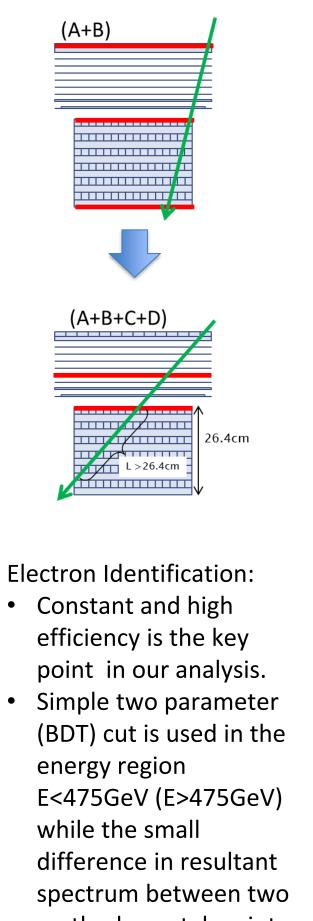
(Acceptance A+B+C+D; 1040cm²sr).

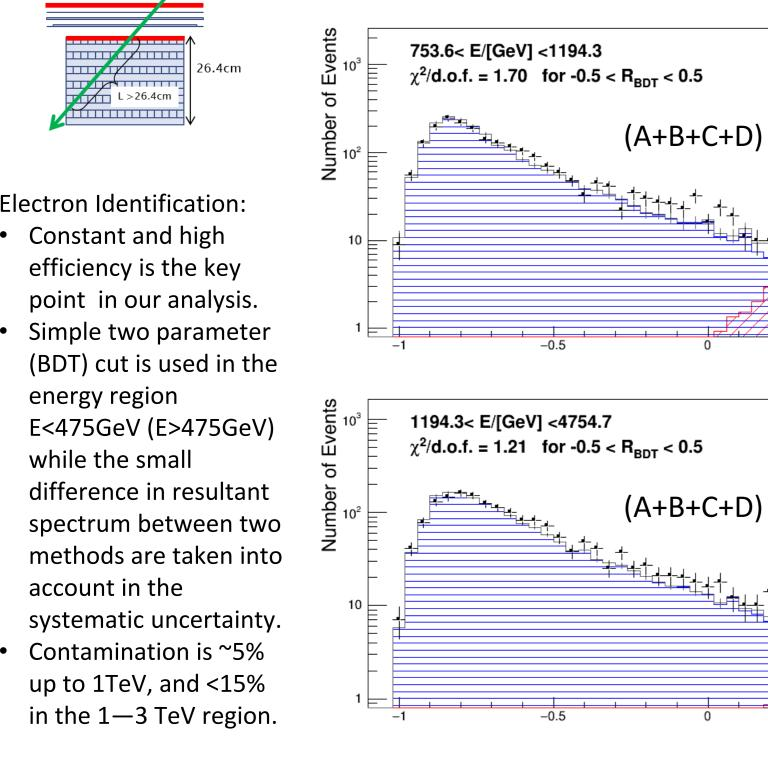
In the low energy region fully contained events are used (A+B; 550cm²sr)

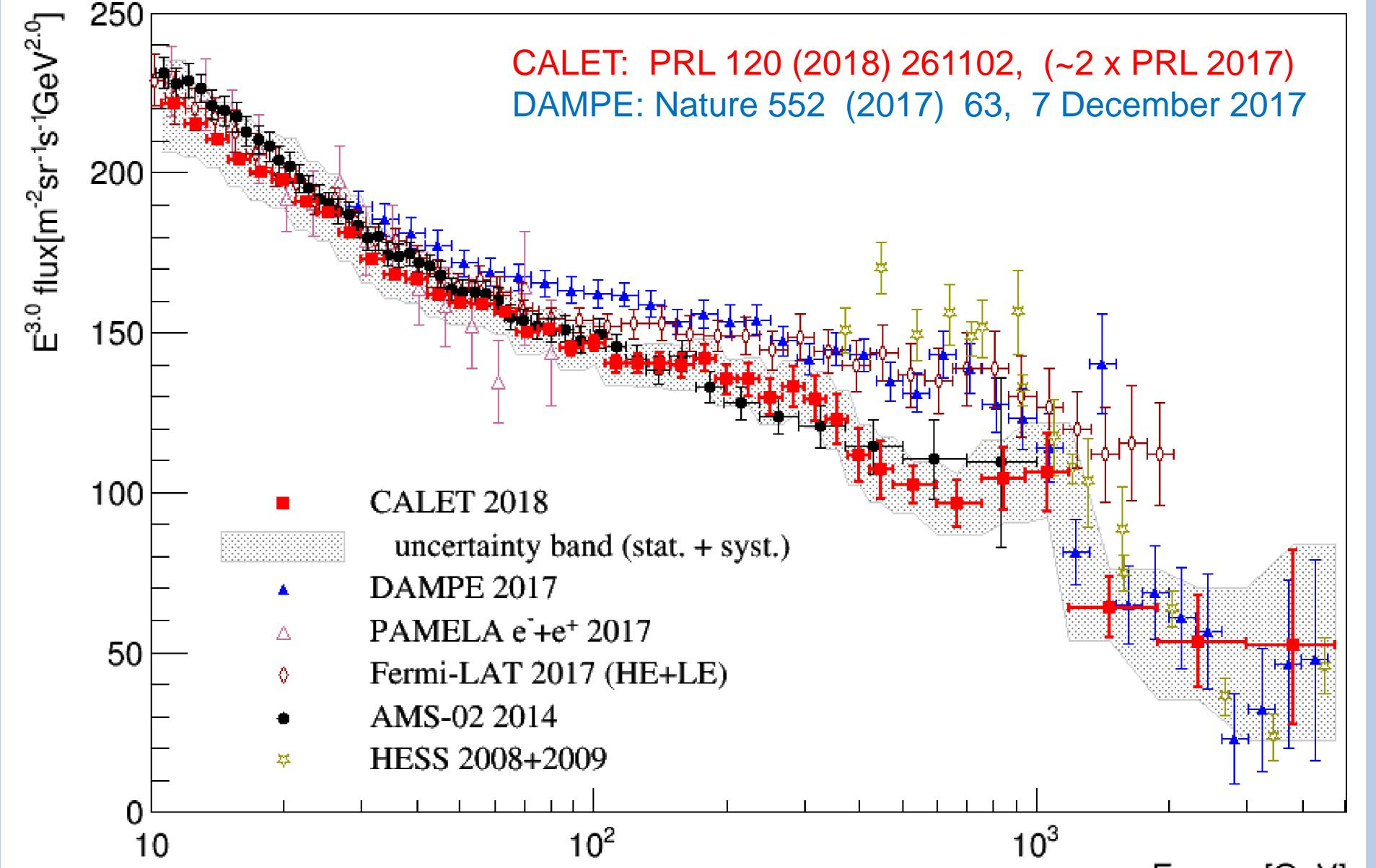
 χ^2 /d.o.f. = 0.94 for -0.5 < R_{BDT} < 0.5

(A+B+C+D)

475.5< E/[GeV] <598.6









Flight Data

MC Total

MC Electrons MC Protons

BDT Response (R_{BDT})

Flight Data

MC Electrons MC Protons MC Total

BDT Response (R

Flight Data

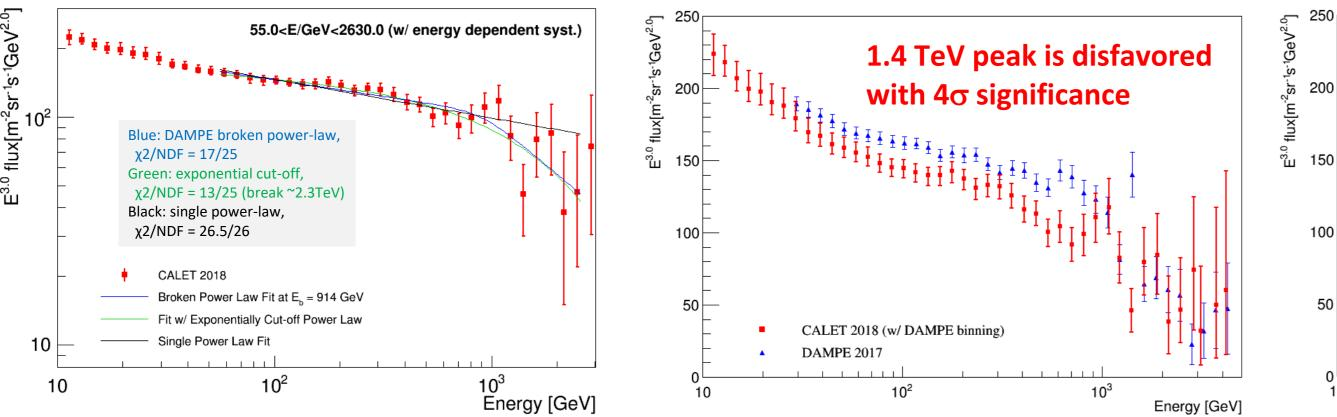
MC Electrons

MC Protons

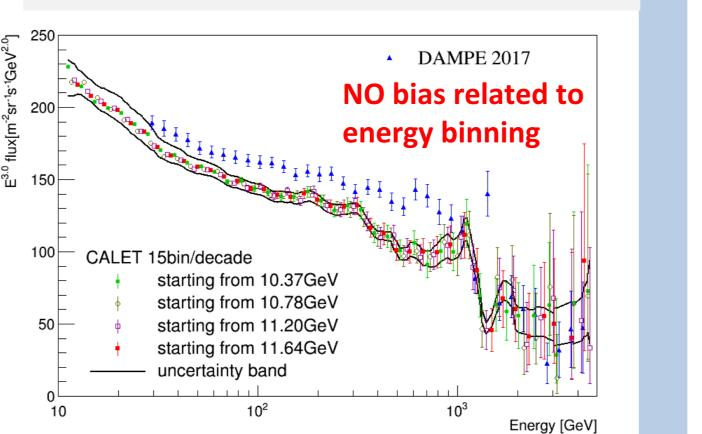
--- MC Total

6. Discussion

- 1. CALET's spectrum is consistent with AMS-02 below 1 TeV.
- 2. There are two group of measurements:
 - AMS-02+CALET vs Fermi-LAT+DAMPE, indicating the presence of unknown systematic errors.
- 3. CALET observes flux suppression consistent with DAMPE within errors above 1TeV.
- 4. No peak-like structure at 1.4 TeV in CALET data, irrespective of energy binning.



In the flux table given in the Supplemental Material of PRL 120 (2018) 261102, the systematic uncertainties are classified into several categories (i.e., BDT stability, trigger, absolute normalization, tracking, charge identification, electron identification, and MC model dependence) in order to allow for more sensitive interpretative studies using the CALET spectrum.



7. Conclusion and Prospects

- All electron spectrum has been extended in statistics and in the energy range from 11 GeV to 4.8TeV, as published in PRL again in June 2018 [PRL 120 (2018) 261102].
- Five years or more observations \Rightarrow 3 times more statistics, reduction of systematic errors.
 - The possibility of new discoveries dwells in fine structures of the all-electron spectrum.
 - Taking advantage of localness, the TeV all-electron spectrum approaches its origin.

