The ASTRO-H Mission

Tadayuki Takahashi^a, Richard Kelley^b, Kazuhisa Mitsuda^a, Hideyo Kunieda^c, Robert Petre^b, Nicholas White^b, Tadayasu Dotani^a, Ryuichi Fujimoto^d, Yasushi Fukazawa^e, Kiyoshi Hayashida^f, Manabu Ishida^a, Yoshitaka Ishisaki^g, Motohide Kokubun^a, Kazuo Makishima^h, Katsuji Koyamaⁱ, Greg M. Madejski^j, Koji Mori^k, Richard Mushotzky^b, Kazuhiro Nakazawa^h, Yasushi Ogasaka^c, Takaya Ohashi^g, Masanobu Ozaki^a, Hiroyasu Tajima^j, Makoto Tashiro^l, Yukikatsu Terada^l, Hiroshi Tsunemi^f, Takeshi Go Tsuruⁱ, Yoshihiro Ueda^m, Noriko Yamasaki^a, Shin Watanabe^a and the ASTRO-H team

a Institute of Space and Astronautical Science (ISAS), JAXA, Kanagawa, 229-8510, Japan;
 b NASA/Goddard Space Flight Center, Greenbert, MD 20771, USA;
 c Department of Physics, Nagoya University, Nagoya, 338-8570, Japan;
 d Department of Physics, Kanazawa University, Kanazawa, 920-1192, Japan;
 e Department of Physical Science, Hiroshima University, Hiroshia, 739-8526, Japan;
 f Department of Earth and Space Science, Osaka University, Osaka, 560-0043, Japan;
 g Department of Physics, Tokyo Metropolitan University, Tokyo, 192-0397, Japan;
 h Department of Physics, University of Tokyo, Tokyo, 113-0033, Japan;
 i Department of Physics, Kyoto University, Kyoto, 606-8502, Japan;
 j KAVLI Institute, Stanford University, Menlo Park, CA 94025, USA;
 k Department of Applied Physics, Miyazaki University, Miyazaki, 889-2192, Japan;
 l Department of Physics, Saitama University, Saitama, 338-8570, Japan;
 m Department of Astronomy, Kyoto University, Kyoto, 606-8502, Japan
 E-mail(TT): takahasi@astro.isas.jaxa.jp

Abstract

ASTRO-H , the new Japanese X-ray Astronomy Satellite following Suzaku, is an international X-ray mission which is currently planed for launch in 2013. ASTRO-H is a combination of wide band X-ray spectroscopy (3–80 keV) provided by multi-layer coating, focusing hard X-ray mirrors and hard X-ray imaging detectors, and high energy-resolution soft X-ray spectroscopy (0.3–10 keV) provided by thin-foil X-ray optics and a micro-calorimeter array. The mission will also carry an X-ray CCD camera as a focal plane detector for a soft X-ray telescope and a non-focusing soft gamma-ray detector. With these instruments, ASTRO-H covers very wide energy range from 0.3 keV to 600 keV. The micro-calorimeter system will be developed by international collaboration lead by ISAS/JAXA and NASA. The simultaneous broad bandpass, coupled with high spectral resolution of $\Delta E \sim$ 7 eV by the micro-calorimeter will enable a wide variety of important science themes to be pursued.

KEY WORDS: X-ray, Hard X-ray, gamma-ray, X-ray Astronomy, Gamma-ray Astronomy

Introduction

ASTRO-H, which was formerly called as NeXT, has been studied as the next key X-ray astronomy mission of Japan, which will be developed under international collaboration (Takahashi et al. 2008). It has completed the pre-phase A study in 2006 and entered into Phase A since June 2007. A Request For Proposal (RFP) for the spacecraft was released by ISAS/JAXA to Japanese industry in November 2007 and NEC was selected. System Definition Review, which is required before entering Phase B, was completed in May, 2008. After the We anticipate that ASTRO-H will enter Phase B in the

middle of 2008 for the planned launch year of 2013. More recently, NASA has selected the US participation in ASTRO-H as a mission of opportunity. Under this program, the NASA/Goddard Space Flight Center will collaborate with ISAS/JAXA on the implementation of an X-ray microcalorimeter spectrometer (SXS Proposal NASA/GSFC, 2007).

The ASTRO-H mission objectives are to study the evolution of yet-unknown obscured super massive Black Holes (SMBHs) in Active Galactic Nuclei (AGN); trace the growth history of the largest structures in the Universe; provide insights into the behavior of material in




Fig. 1. Artist's drawing of the ASTRO-H satellite. The focal length of the Hard X-ray Telescope (HXT) is 12m, whereas the Soft X-ray Spectrometer (SXS) and Soft X-ray Imager (SXI) will have a focal length of 6 meters.

extreme gravitational fields; determine the spin of black holes and the equation of state of neutron stars; trace particle acceleration structures in clusters of galaxies and SNRs; and investigate the detailed physics of jets.

In this paper, we will summarize the scientific requirements, the mission concept and the current baseline configuration of instruments of ASTRO-H.

2. Science Requirements

By comparison with the soft X-ray band, where the spectacular data from the previous X-ray satellites are revolutionizing our understanding of the universe below 10 keV, the sensitivities of hard X-ray missions flown so far have not dramatically improved over the last decade. The imaging capabilities at high X-ray energies open the completely new field of spatial studies of non-thermal emission above 10 keV. This will enable us to track the evolution of Active Galaxies with accretion flows which are heavily obscured, in order to accurately assess their contribution to the cosmic X-ray background over cosmic time. It will also allow us to map the spatial extent of the hard X-ray emission in diffuse sources, tracing the sites of particle acceleration structures in clusters of Galaxies and supernova remnant (Koyama et al. 1995, Uchiyama et al. 2007, Aharonian 2004). Observing the hard Xray synchrotron emission gives the maximum electron energy produced by the particle acceleration mechanism in SNR, while the high resolution SXS data on the gas kinematics of the SNR constrains the energy input into the accelerator.

In order to study the energy content of non-thermal emission and to draw a more complete picture of the high energy universe, observations by both a spectrometer with an extremely high resolution capable of measuring the bulk plasma velocities and/or turbulence with the resolution corresponding to the speed of a few \times 100 km/s and an arc-min imaging system in hard Xray, with the sensitivity two-orders of magnitude better than previous missions, are required. In clusters, X-ray hot gas is trapped in the gravitational potential well and shocks and/or turbulence are produced in this gas, as smaller substructures with their own hot gas halo fall into and merge with the dominant cluster. Large scale shocks can also be produced as gas from the intracluster medium falls into the gravitational potential of a cluster. Here there is a strong synergy between the hard X-ray imaging data and the high resolution (several eV) soft X-ray spectrometer which allows us to study the gas kinematics (bulk motion and turbulent velocity) via the width and energy of the emission lines. The kinematics of the gas provides unprecedented information about the bulk motion; the energy of this motion is in turn responsible for acceleration of particles to very high energies at shocks, which is in turn manifested via non-thermal processes, best studied via sensitive hard X-ray measurement.

On the smallest scales, many active galactic nuclei (AGN) show signatures from the innermost accretion disk in the form of broad "relativistic" Fe K emission lines. These broad lines were discovered using ASCA in the early 1990s and have been confirmed by XMM-Newton and Suzaku (Tanaka et al. 1995, Reeves et al. 2007). There is, however, a complex relationship between the Fe K line properties, the underlying continuum, and the signatures of cold and/or partially ionized material near the AGN. Precise measurements of the complex Fe K line and absorption components require high spectral resolution. Changes in the X-ray emission and absorption spectral features on the orbital time scale of black holes in AGN, enable characterization of the velocity field and ionization state of the plasma closest to the event horizon. The optically thick material that produces the broad fluorescent Fe K line also creates a Compton peak at E > 20 keV detectable with hard Xray and soft gamma-ray detectors, providing multiple insights into the physics of the disk. In order to understand the evolution of environments surrounding super massive black holes, we need high signal-to-noise measurements of the broad lines of hundreds of AGN up to, at least, $z\sim2$. This requires high spectral resolution and bandpass extending to at least ~ 40 keV. These observations will provide the first unbiased survey of broad Fe K line properties across all AGN.

Precision cosmology uses astronomical observations to determine the large-scale structure and content of the Universe. Studies of clusters of galaxies have provided in-

dependent measurements of the dark energy equation of state and strong evidence for the existence of dark matter. Using a variety of techniques (including the growth of structure, the baryonic fraction in clusters, and the Sunyaev-Zel'dovich effect) a well-constructed survey of clusters of galaxies, with the necessary supporting data (Rapetti et al. 2008), can provide precise measurements of cosmological parameters, including the amount and properties of dark energy and dark matter. The key is to connect observables (such as flux and temperature) to cluster mass. In the next few years, cluster surveys will be carried out by eROSITA, the South Pole Telescope, the Planck mission, and other Sunyaev-Zel'dovich Effect telescopes. To reduce the systematic uncertainties on the masses inferred from the coarser data from these surveys. a training set of precise cluster masses must be obtained. Measurements of bulk motion of cluster of galaxies and amounts of non-thermal energies going to cosmic-ray acceleration could reduce the "... substantial uncertainties in the baryonic physics which prevents their use at a high level of precision at the present time" (Dark Energy Task Force, Albrecht et al. 2006). Line diagnostics with energy resolution <7 eV greatly reduce the uncertainties in the baryonic physics by determining the velocity field, any deviations from thermal equilibrium, and an accurate temperature for each cluster. Information about the non-thermal particle content of the cluster can be determined via measurements of their Compton upscattering of the CMB: this is best studied via hard X-ray imaging, providing additional clues about the physical state of the cluster gas.

3. Spacecraft and Instruments

ASTRO-H is designed to perform leading edge science with cutting edge technology. ASTRO-H will carry two hard X-ray telescopes (HXTs) for the hard X-ray imager (HXI), and two soft X-ray telescopes (SXT), one with a micro-calorimeter spectrometer array with excellent energy resolution of $\sim 7\,\mathrm{eV}$, and the other with a large area CCD. In order to extend the energy coverage to soft γ -ray region, a Soft Gamma-ray Detector (SGD) will be implemented as a non-focusing detector. With these instruments, ASTRO-H will cover the bandpass between 0.5 keV to 600 keV. The conceptual design of each instrument is shown in Fig. 2 and the specifications of instruments based on the base-line design are summarized in Table. 1 and Table 2 in our previous paper (Takahashi et al. 2008).

Both soft and hard X-ray mirrors are mounted on top of the fixed optical bench. Two focal-plane detectors for soft X-ray mirrors are mounted on the base plate of the spacecraft, while two hard X-ray detectors are mounted on the extensible optical bench to attain 12 m focal length. ASTRO-H is in many ways similar to Suzaku in terms of orbit, pointing, and tracking capabilities, although the mass is larger; the total mass at launch will be 2400 kg. ASTRO-H will be launched into a circular orbit with altitude 500–600 km, and inclination 30 degrees or less. Science operations will be similar to that of Suzaku, with pointed observation of each target until the integrated observing time is accumulated, and then slewing to the next target. A typical observation will require 40–100 ksec integrated observing time, which corresponds to 1–2.5 days of clock time. All instruments operate simultaneously.

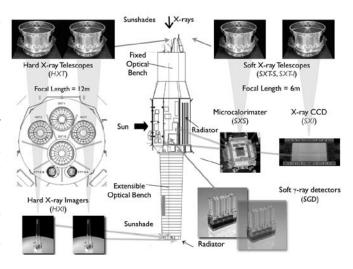


Fig. 2. Configuration of the ASTRO-H satellite

3.1. Hard X-ray Imaging System

The hard X-ray imaging system onboard ASTRO-H consists of two identical mirror-detector pairs (Hard X-ray Telescope (HXT) and Hard X-ray Imager (HXI)). The HXT has conical-foil mirrors with graded multilayer reflecting surfaces that provide a 5–80 keV energy range[?]. The effective area of the HXT is maximised for a long focal length, with current design value of 12 m giving an effective area of ${\sim}300~{\rm cm}^2$ at 30 keV. A depth-graded multi-layer mirror reflects X-rays not only by total external reflection but also by Bragg reflection. In order to obtain high reflectivity up to 80 keV, the HXT's consist of a stack of multi-layers with different sets of periodic length and number of layer pairs with a carbon/platinum coating.

The HXI consists of four-layers of 0.5 mm thick Double-sided Silicon Strip Detectors (DSSD) and one layer of 0.5–1 mm thick CdTe imaging detector (Kokubun et al. 2008). In this configuration, soft X-ray photons will be absorbed in the Si part (DSSD), while hard X-ray photons go through the Si part and are detected by the newly developed CdTe double strip detector. The DSSDs cover the energy below 30 keV while

the CdTe strip detector covers the 20-80 keV band. The DSSD has a size of 3×3 cm² and a thickness of 0.5 mm, resulting in 2 mm in total. A CdTe strip detector has a size of $\sim 2\times2$ cm² and a thickness of 0.5 mm. In addition to the increase of efficiency, the stack configuration and individual readout provide information on the interaction depth.

3.2. Soft X-ray Spectrometer System

The Soft X-ray Spectrometer (SXS) is based on Suzaku-XRS (X-Ray Spectrometer) technology, which is the lowest risk option for implementing the capabilities needed for the SXS. The SXS consists of the Soft X-ray Telescope (SXT-S), the X-ray Calorimeter Spectrometer (XCS) and the cooling system (Mitsuda et al. 2008).

The XCS is a 32 channel system with an energy resolution of ≤ 7 eV between 0.3–12 keV. Micromachined, ion-implanted silicon is the basis of the thermistor array, and 8-micron-thick HgTe absorbers provide high quantum efficiency across the 0.3–12 keV band. With a 6-m focal length, the 0.83 mm pixel pitch corresponds to 0.48 arcmin, giving the array a field of view of 2.85 arcmin on a side. The detector assembly provides electrical, thermal, and mechanical interfaces between the detectors (calorimeter array and anticoincidence particle detector) and the rest of the instrument.

The XCS cooling system must cool the array to 50 mK with sufficient duty cycle to complete the SXS scientific objectives, requiring extremely low heat loads. To achieve the necessary gain stability and energy resolution, the cooling system must regulate the detector temperature to within 2 μ K rms for at least 24 hours per cycle. As with Suzaku, the array will be cooled using an Adiabatic Demagnetization Refrigerator (ADR). This device is straightforward to construct, has no moving parts or sensitivity to gravity, and has strong flight heritage established by the XRS. The ADR and detector assembly will be developed, integrated, and tested together at GSFC, prior to installation into a redundant dewar system developed by ISAS. The ADR Controller (ADRC) electronics control and monitor the ADR performance.

For SXS, ISAS/JAXA will provide a redundant dewar system utilizing closed-cycle mechanical coolers that are not limited by expendables. This design is based on coolers developed for space-flight missions in Japan (Suzaku, Akari, and the SMILES instrument to be deployed on the ISS) that have achieved excellent performance with respect to cooling power, efficiency and mass. The 20 K thermal stage consists of a pair of redundant two-stage Stirling-cycle coolers. To provide the sub-2K heat-sink stage for the ADR, there is a hybrid, one-fault-tolerant system consisting of a LHe tank and a 3He Joule-Thomson (JT) refrigerator operating at 1.8 K.

The key properties of SXS are its high spectral resolution for both point and diffuse sources over a broad bandpass (≤ 7 eV FWHM throughout the 0.3–12 keV band), high sensitivity (effective area of 160 cm² at 1 keV and 210 cm² at 7 keV), and low non-X-ray background $(1.5\times10^{-3}~{\rm cts~s^{-1}keV^{-1}})$. These properties open up the full range of plasma diagnostics and kinematic studies of X-ray emitting gas for thousands of targets, both Galactic and extragalactic. SXS improves upon and complements the current generation of X-ray missions, including Chandra, XMM-Newton, Suzaku and Swift.

3.3. Soft X-ray Imaging System

X-ray sensitive silicon charge-coupled devices (CCDs) are a key device for the X-ray astronomy. The low background and high energy resolution achieved with the XIS/Suzaku clearly show that the X-ray CCD will also play very important role in the ASTRO-H mission. Soft X-ray imaging system consists of an imaging mirror and a CCD camera (Soft X-ray Telescope (SXT-I) and Soft X-ray Imager (SXI)) (Tsunemi et al. 2008).

In order to cover the soft X-ray band below 10 keV, the SXI will use next generation Hamamatsu CCD chips with a thick depletion layer, low noise, and almost no cosmetic defects. The SXI features a large FOV and covers 35×35 arcmin² region on the sky, complementing the smaller FOV but much higher spectral resolution of the SXS calorimeter. A mechanical cooler ensures a long operational life at -120 °C. The overall quantum efficiency and spectral resolution is better than the Suzaku XIS. The imaging mirror has a 6-m focal length, and a diameter no larger than 45 cm.

3.4. Soft Gamma-ray Detector (SGD)

Highly sensitive observations in the energy range above the HXT/WXI bandpass are crucial to study the spectrum of accelerated particles. The SGD is a non-focusing soft gamma-ray detector with a 10–600 keV energy range and sensitivity at 300 keV, more than 10 times better than the Suzaku HXD (Hard X-ray Detector). It outperforms previous soft- γ -ray instruments in background rejection capability by adopting a new concept of narrow-FOV Compton telescope (Takahashi et al. 2004).

In order to lower the background dramatically and thus to improve the sensitivity as compared to the HXD of Suzaku, we combine a stack of Si strip detectors and CdTe pixel detectors to form a Compton telescope. The telescope is then mounted inside the bottom of a well-type active shield. Above ~ 50 keV, we can require each event to interact twice in the stacked detector, once by Compton scattering in a stack of Si strip detectors, and then by photo-absorption in the CdTe part (Compton mode). Once the locations and energies of the two interactions are measured, the Compton kinematics allows us to calculate the energy and direction (as a cone in

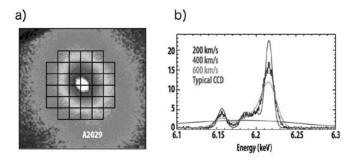


Fig. 3. A portion of a simulated spectrum from the cluster A2029, assuming 400 km/s turbulence, and models assuming 200, 400, and 600 km/s, clearly showing the capability of SXS to measure cluster dynamics. The simulation is for 100 ksec.

the sky) of the incident γ -ray by following the Compton equation,

4. Expected Performance

With ASTRO-H, we expect to achieve an area of about $300\,\mathrm{cm^2}$ at $30\,\mathrm{keV}$ with a typical angular resolution of 60° (HPD). Fig. 4 shows Detection limits of the SXT-I/SXI and HXT/HXI for point sources and for sources with of $60^\circ \times 60^\circ$ extension. By assuming a background level of $\sim 1\times10^{-4}$ counts/s/cm²/keV, in which the non X-ray background is dominant, the source detection limit in $1000\,\mathrm{ksec}$ would be roughly $10^{-14}\,\mathrm{erg}\,\mathrm{cm^2}\,\mathrm{s^{-1}}$ in terms of the $10-80\,\mathrm{keV}$ flux for a power-law spectrum with a photon index of 2. This is about two orders of magnitude better than present instrumentation, so will give a breakthrough in our understanding of hard X-ray spectra. With this sensitivity, $40-50\,\%$ of hard X-ray Cosmic Background would be be resolved (Ueda et al. 2003).

In addition to the imaging observations below 80 keV, the SGD will provide a high sensitivity in the soft γ -ray region to match the sensitivity of the HXT/HXI combination. The extremely low background brought by the new concept of a narrow-FOV Compton telescope adopted for the SGD will provide sensitive γ -ray spectra up to 600 keV, with moderate sensitivity for polarization measurements.

SXS spectroscopy of extended sources can reveal line broadening and Doppler shifts due to turbulent or bulk velocities (Fig. 3). This capability enables the spectral identification of cluster mergers, SNR ejecta dispersal patterns, the structure of AGN and starburst winds, and the spatially dependent abundance pattern in clusters and elliptical galaxies. SXS can also measure the optical depths of resonance absorption lines, from which the degree and spatial extent of turbulence can be inferred. Additionally, SXS can reveal the presence of relatively rare elements in SNRs and other sources through its high sensitivity to low equivalent width emission lines. The

Table 1. ASTRO-H Mission

launch date	2013 (planned)
launch vehicle	JAXA H-IIA
orbit	550 km circular, <30 degree

low SXS background ensures that the observations of almost all line rich objects will be photon limited rather than background limited.

XMM-Newton and Suzaku spectra frequently show time-variable absorption and emission features in the 5–10 keV band. If these features are due to Fe, they represent gas moving at very high velocities with both red and blue shifted components from material presumably near the event horizon. CCD resolution is too low and the required grating exposures are too long to properly characterize the velocity field and ionization of this gas and determine whether it is from close to the black hole or from high velocity winds. SXS, in combination with HXI, provides a dramatic increase in sensitivity over Suzaku, enabling measurements that probe the geometry of the central regions of \sim 50 AGNs on the orbital timescale of the Fe producing region (for an AGN with a $3\times10^7 M_{\odot}$ black hole, this is \sim 60 $GM_{\odot}/c^2 = 10$ ksec).

Acknowledgement

The authors are deeply grateful for on-going contributions provided by other members in the ASTRO-H team in Japan and the US: L. Angelini, N. Anabuki, K. Arnaud, H. Atsukade, H. Awaki, A. Banba, M. Bautz, G. Brown, K.-W. Chan, J. Cottam, J. P. Doty, Y. Ezoe, A. Furusawa, F. Furusawa, M. Galeazzi, K. Gendreau, Y. Haba, K. Hamaguchi, I. Harrus, T. Hashimoto, J. Hiraga, A. Hornschemeier, U. Hwang, N. Isobe, M. Itoh, T. Kallman, H. Katagiri, J. Kataoka, M. Kawaharada, N. Kawai, C. Kilbourne, S. Kitamamo, T. Kohmura, M. Kokubun, A. Kubota, J. Lochner, M. Loewenstein, Y. Maeda, H. Matsumoto, D. McCammon, K. Matsumoto, T. Mihara, E. Miyata, T. Mizuno, H. Mori, K. Mori, K. Mukai, H. Murakami, M. Murakami, T. Murakami, Y. Nakagawa, H. Nakajima, M. Nakajima, M. Nomachi, T. Numasawa, T. Okajima, N. Ohta, F. S. Porter, I. Sakurai, R. Sambruna, K. Sato, A. Senda, P. Serlemitsos, K. Shinozaki, R. Smith, Y. Soong, H. Sugita, M. Suzuki, A. Szymkowiak H. Takahashi, T. Tamagawa, T. Tamura, T. Tanaka, Y. Tawara, Y. Terashima, H. Tomida, Y. Uchiyama, S. Ueno, S. Uno, Y. Urata, K. Yamaoka, H. Yamashita, M. Yamauchi, S. Yamauchi, D. Yonetoku, and A. Yoshida.

References

Takahashi, T. et al. 2008 SPIE, 7011, 70110O-1

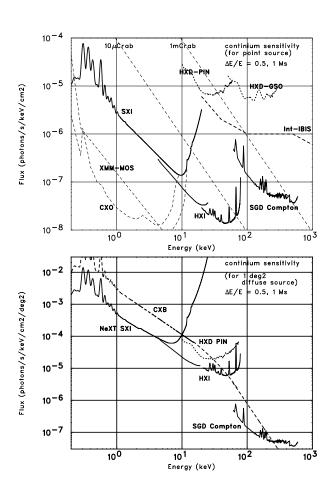


Fig. 4. Detection limits of the SXT-I/SXI and HXT/HXI for (a) point sources and (b) for sources with of $1\!\times\!1~{\rm deg}^2$ extension (bottom) as functions of X-ray energy, where the spectral binning with $\Delta E/E=0.5$ and 1000 ksec exposure are assumed. Detection limits for the XMM-Newton, Chandra, Suzaku and Integral observatories are shown for comparison for the sensitivity for point sources.

Koyama, K. et al. 1995, Nature, 378, 255
Uchiyama, Y. et al. 2007, Nature, 449, 576
Aharonian, F. 2004, World Scientific
Tanaka, Y. 1995, Nature, 375, 659
Reeves, J.N. et al. 2007, PASJ, 59S, 301
Rapetti, D., Allen, S., Mantz, A. 2008, MNRAS in press.

Ogasaka, Y. et al. 2008, SPIE, 7011, 70110P-1 Kokubun, M. et al. 2008, SPIE, 7011, 70110R-1 MItsuda, K. et al. 2008, SPIE, 7011, 701102K-1 Tsunemi, H. et al. 2008, SPIE, 7011, 70110Q-1 Takahashi, T. et al. 2004, SPIE, 5488, 549 Ueda, Y. et al. 2003, ApJ, 598, 886